Bhusawal Arts, Science and P O Nahata Commerce College, Bhusawal

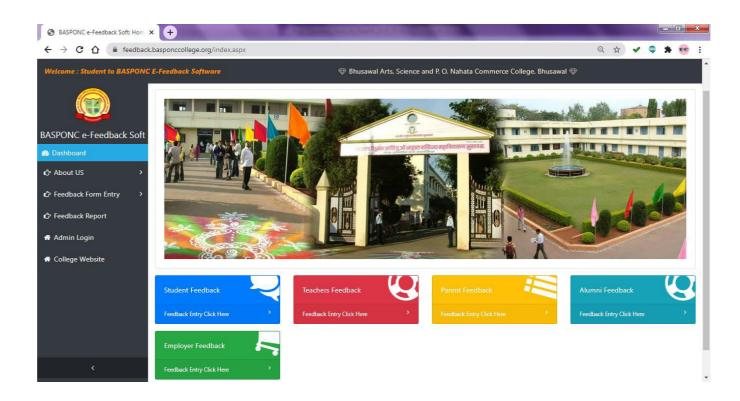
Teacher Feedback Analysis Report 2019-20

Feedback Type: Online

Website address: https://www.basponccollege.org/

Direct Link URL: https://feedback.basponccollege.org/

Screen Shot of Feedback Panel:



Summary of Statistics of Feedback Received:

Sr. No	Feedback Category	Total numbers of Stakeholder recorded feedback	Average Opinions of Answer in Percentage
1	Teacher Feedback	120	90.91 %

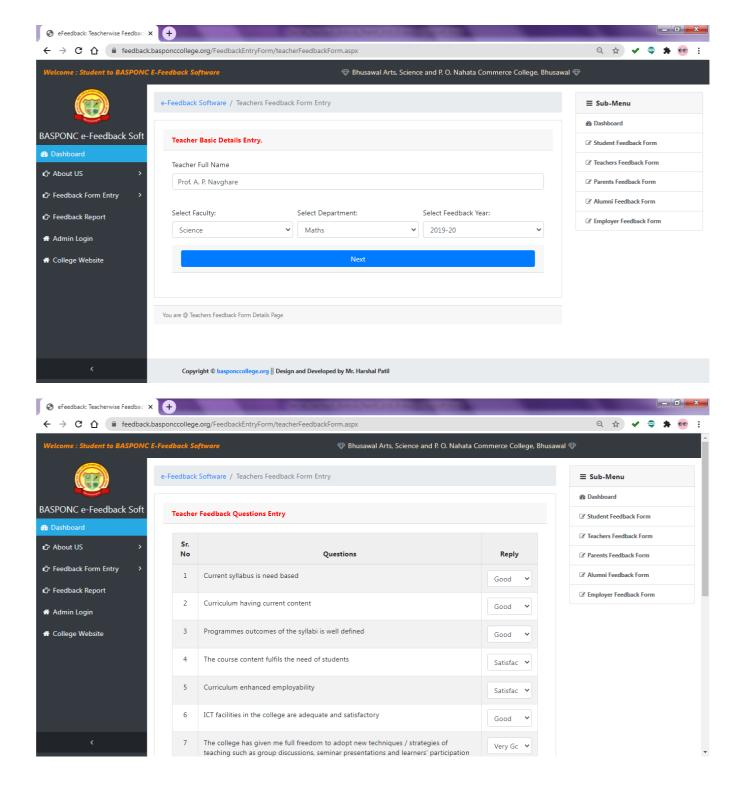
Category: Teacher Feedback

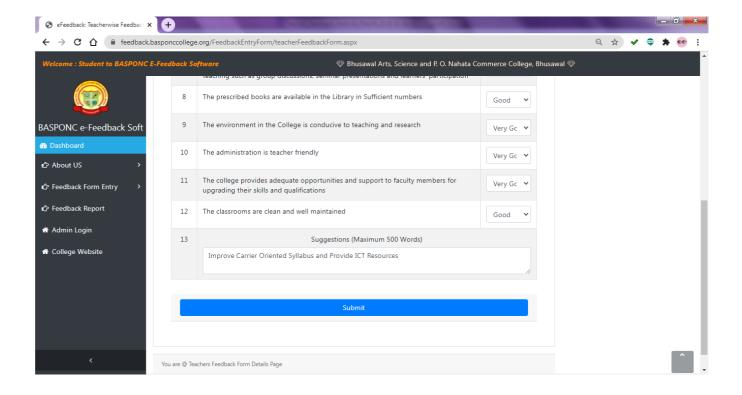
Total number of Teacher's recorded feedback:

Total number of questions attempted: 13

Teacher Feedback Form 2019-20

Online Fill Form



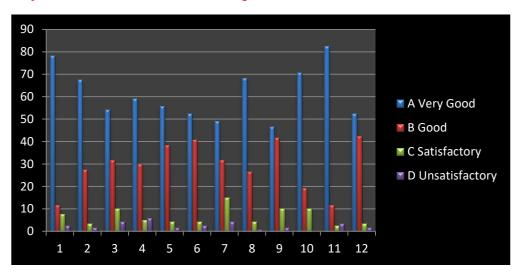


Tabular Analysis of Teacher's Feedback Response:

		Opinions of Answer in Percentage				Scale of Opinion Very Good And Good
Sr. No	Nature of Question	A Very Good	B Good	C Satisfac tory	D Unsat isfact ory	% of Opinion
1	Current syllabus is need based	78.34	11.67	7.5	2.5	90.01
2	Curriculum having current content	67.5	27.5	3.34	1.67	95
3	Programmes outcomes of the syllabi is well defined	54.17	31.67	10	4.17	85.84
4	The course content fulfils the need of students	59.17	30	5	5.84	89.17
5	Curriculum enhanced employability	55.84	38.34	4.17	1.67	94.18
6	ICT facilities in the college are adequate and satisfactory	52.5	40.84	4.17	2.5	93.34
7	The college has given me full freedom to adopt new techniques / strategies of teaching such as group discussions, seminar presentations and learners'	49.17	31.67	15	4.17	80.84

	participation					
8	The prescribed books are available in the Library in Sufficient numbers	68.34	26.67	4.17	0.84	95.01
9	The environment in the College is conducive to teaching and research	46.67	41.67	10	1.67	88.34
10	The administration is teacher friendly	70.84	19.17	10	0	90.01
11	The college provides adequate opportunities and support to faculty members for upgrading their skills and qualifications	82.5	11.67	2.5	3.34	94.17
12	The classrooms are clean and well maintained	52.5	42.5	3.34	1.67	95
13	Suggestions	Recorded				
	Average Rating 90.91					

Graphical Analysis of Teacher's Feedback Response:



Average Rating of Teacher's Feedback Response in percentage: 90.91 %

